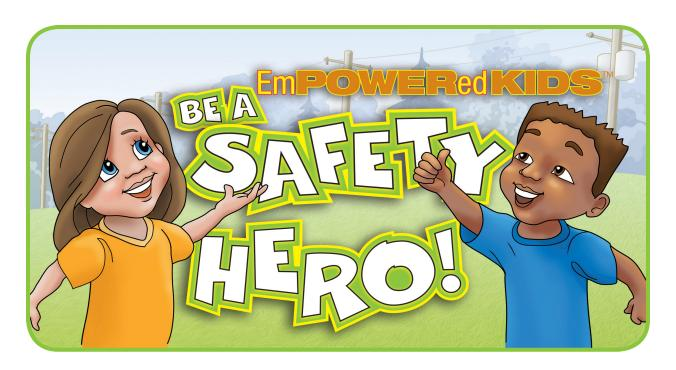
NAME: DATE:



# Student Workbook

**NATURAL GAS 3-6** 

#### **Hey there Students!**

This book will help you become an expert on:

Page 2 • Natural Gas Facts

Page 3 • Natural Gas Safety

Page 4 • Respect the Flags

Remember to download the EmPOWERed Kids app for free on your device at home!

For more great energy resources and activities visit: ConsumersEnergy.com/kids



### **Natural Gas Facts**

Natural gas is located			. Natural gas is
refined in a processing	g plant and then p	out into	
Natural gas goes through the gate			e.
This is an important step because a			_ is added to make
the gas smell; this is h	ow we can tell if n	atural gas is leaking!	
WORD BANK city natural gas	electricity leak	chemical underground	storage pipes
Draw a picture of som	ething that runs o	on natural gas in you	r house.

### **Natural Gas Safety**

**YES** or **NO** Can you see natural gas if it's leaking? (Circle the right answer)

Natural gas smells like?

What can happen if natural gas is leaking?


### **Take the Right Steps**

Write the safety phrase under the right picture, and learn what to do
























### **Respect the Flags**

Flags are used to mark \_

\_\_\_\_\_ that are buried underground.

## Match the flag to the correct utility.













Before starting a digging project, you should always call



## **Dig for Words**

T C E M Y S Т 0 G E C B E E E E E E G н L G 0 Т 0 E W Т A Y

<b>Rotten Eggs</b>
Television
Safety
Explosion
Heat
Sewer
Orange
Blue

Green
Locator
Digging
Telephone
MISS DIG
Flags
Red
Yellow

Water
Hero
Fire
Meter
Natural Gas
Underground
Electricity
Pipes